A touch of elegance

and decadence to your furniture



furnipart

H E STAR ON YOUR FURNIT U furnipart.com











Designer statements

Get three facts

- behind the designs ...
- 8 Squeeze, Bell and U-Turn
- 20 Autumn, Creek and Fall
- 22 Diner, Studio, Thor T and Thor
- 46 Blaze, Almond, Unite, Aurelia and Stick

Exclusive interview

32 Creating a kitchen really comes down to ...

Interview with Hans Sandgren Jakobsen in his design studio at the waterfront or rather on the edge of the quay - of Grenaa Harbour.

See the video-interview with Hans Sandgren Jakobsen as well at furnipart.com Any given design movement has always, over time, been replaced by a counter movement. For quite some time, handle free kitchens have prevailed, but in this catalogue we are presenting you to a whole new range of handles, which are designed to adorn your home and embellish the room in which they are placed.

With clear references to the Art Deco movement and its icons such as the Orient Express, a handle like LOUNGE becomes more than just a handle, adding a touch of elegance and decadence to your furniture. The T-knob THOR brings a certain rustic charm to a room, and so all handles and knobs tell a story in their own way and work as a tool with which you can let your personality shine through in the interior design of your home.

We usually look forward in our catalogues, but this time we cannot help but reminiscing over the past 40 years as we are celebrating our anniversary this November. From plastic to wood and now metal, furnipart has come a long way since the beginning. Designs like DOT and EPOCH by Hans Sandgren Jakobsen are examples of designs from when we first started making designer handles, and you will find an interview with Hans Sandgren Jakobsen on page 32. Being in the lead and setting the trend for 40 successive years is only done by keeping an open mind to change and most importantly by surrounding yourself with the best people - whether it being designers or employees. furnipart has managed to do just this, and we will continue, so stay tuned for more in the many years to come.

Content

Location photoshoot

48 **Pure wilderness**

Neighbouring the back garden of the house is a piece of forest reserve, extending as far as the eye can see.

50 Index

A quick overview of the collection news 017. See all the new handles and knobs.

Credit

Thank you very much for help and cooperation to Multiform, Aalborg.





FALL

434320xxx

Design VE2 Material Aluminium Finish 66 - Inox look / 94 - Antique bronze **Centre distance** 16 - 128 - 224 **Length** 28 - 140 - 236 **Width** 20 **Height** 30



Design VE2 Material Aluminium Finish 66 - Inox look / 94 - Antique bronze

Centre distance 16 - 128 - 224 **Length** 28 - 140 - 236 **Width** 20 **Height** 30



AUTUMN

541060xxx

Design VE2 Material Zamac Finish 08 - Bright chrome / 66 - Inox look Centre distance -Length -Width -Height 27-34 Diameter 28 - 36

CREEK

541160160

Design VE2 Material Zamac Finish 66 - Inox look

Centre distance 160 Length 169 Width 9 Height 32







SQUEEZE

U-TURN 540760160

541260xxx

BELL

540860042


by Hans Sandgren Jakobsen


Can you give us three facts about your designs in our collection? The handles I design are created to underline the user's personality and to please the human touch and human eye in everyday use. The handles add quality to the furniture.


Is there a special detail in your designs that you would like to point out? Every handle I design has its own special detail – I try to refine the details according to the saying "less is more".

What do you hope the end users will notice/ experience when using your designs? I hope that the users can express their personality through my handles, and that the handles bring enjoyment to the everyday life of the users.

With a penchant for the Scandinavian design tradition, and a starting point in a bright and light design universe, I create products to match a need. I explore the material's potential and challenge the technology behind the production in an effort to develop products with an evident and simple expression.









541360xxx

Design Kamper Form Material Zamac Finish 66 - Inox look

Centre distance 320 Length 340 Width 12 Height 30

STUDIO

541460xxx

Design Kamper Form Material Zamac Finish 66 - Inox look

Centre distance 160 - 320 **Length** 175 - 335 **Width** 16 **Height** 30





LOUNGE

240330160

Design furnipart Material Stainless steel/Brass Finish 18 - Mirror polished 25 - Silk polished 29 - Brass polished Centre distance 160 Length 174 Width -Height 35 Diameter 7/14



Design furnipart Material Stainless steel/Brass Finish 18 - Mirror polished 25 - Silk polished 29 - Brass polished Centre distance 160 Length 174 Width -Height 35 Diameter 7/14



Design Kamper Form Material Zamac Finish66 - Inox look

Centre distance 128 Length 172 Width 15 Height 35 Diameter 12

THOR		THOR T		THOR	
541560128		541560044		541560012	
Design	Centre	Design	Centre	Design	Centre
Kamper	distance 128	Kamper	distance -	Kamper	distance -
Form	Length 172	Form	Length 44	Form	Length -
Material	Width 15	Material	Width 15	Material	Width -
Zamac	Height 35	Zamac	Height 35	Zamac	Height 25
Finish	Diameter 12	Finish 66 -	Diameter 12	Finish	Diameter 12
66 - Inox look		Inox look		66 - Inox look	

16• 17

LOUNGE

240330160

Design furnipart Material Stainless steel / Brass Finish 102/18 - Black leather /Mirror polished 102/25 - Black leather/Silk polished 104/29 - Brown leather/Brass polished Centre distance 160 Length 174 Width -Height 35 Diameter 7/14

10



Design furnipart Material Stainless steel / Brass Finish 102/18 - Black leather /Mirror polished 102/25 - Black leather/Silk polished 104/29 - Brown leather/Brass polished Centre distance 160 Length 174 Width -Height 35 Diameter 7/14



 AUTUMN
 CREEK

 541060xxx
 541160160

FALL

434320xxx



by VE2

Can you give us three facts about your

designs in our collection? FALL comes in multiple lengths - from knob to handle. The handle creates a beautiful image when mirrored vertically on two kitchen fronts.

Is there a special detail in your designs that you would like to point out? In our design process - from sketching and 3D modelling to final prototypes we always evaluate our design in regards to repetition and context. No furniture handle will ever be living a life in solitude.

What do you hope the end users will notice/ experience when using your designs?

Functionality and aesthetic longevity.





DINER

541360xxx

541560012

STUDIO

THOR | THOR T

541460xxx

541560044

THOR 541560128

by Kamper Form

Can you give us three facts about your designs in our collection? Longevity, both functionally and visually. Child- and cleaning-friendly, without sharp edges.

Is there a special detail in your designs that you would like to point out? How the handle rests against the surface - i.e. the transition from the kitchen front to the handle - is one of many elements with great significance to the expression of the handle. It is the entirety and the correspondance with the details that create the handle.

The interesting aspect is probably that there are a great many elements to put into play, and that you therefore always can explore the development of new handles.

What do you hope the end users will notice/ experience when using your designs? I hope that the user feels that the handle was the perfect choice. It should be of great joy for many years. It is always exciting to see how the users take the product to heart and in which connection it will be used.





540860042

Design Hans Sandgren Jakobsen Material Zamac Finish 22 - Antique grey / 23 - Antique brown / 66 - Inox look / 99 - Matt black Centre distance -Length -Width -Height 32 Diameter 42



540860042

Design Hans Sandgren Jakobsen Material Zamac Finish 22 - Antique grey / 23 - Antique brown / 66 - Inox look / 99 - Matt black

Centre distance -Length -Width -Height 32 Diameter 42

U-TURN

540760160

Design Hans Sandgren Jakobsen Material Zamac Finish 22 - Antique grey / 23 - Antique brown / 66 - Inox look / 99 - Matt black Centre distance 160 Length 187 Width 7 Height 38



Design Hans Sandgren Jakobsen Material Zamac Finish 22 - Antique grey / 23 - Antique brown / 66 - Inox look / 99 - Matt black

Centre distance 160 Length 187 Width 7 Height 38



BEAD STRAIGHT

536865028

Design VE2 Material Zamac/ Marble Finish GM - green marble / WC - white marble / TM - travertine movement marble

Centre distance -Length -Width -Height 35 Diameter 28





BEAD STRAIGHT 536865028



Design VE2 Material Zamac/ Marble Finish GM - green marble / WC - white marble / TM - travertine movement marble

Centre distance -Length -Width -Height 35 Diameter 28

VISTA

538560320

Design Kamper Form **Material** Zamac **Finish** 08 - Bright chrome / 66 - Inox look / 91 - Brushed anthracite

Centre distance 320 Length 336 Width 10 Height 38 Diameter -

VISTA 538560256

Design Kamper Form Material Zamac Finish 08 - Bright chrome / 66 - Inox look Centre distance 256 Length 272 Width 10 Height 38 Diameter -66 - Inox look

VISTA 538560192

> Design Centre Kamper distance 192 Form

Length 208 Material Width 10 Zamac Height 38 Finish Diameter -

VISTA 538560160

chrome /

66 - Inox look / 91 -Brushed anthracite

Design Centre Kamper distance 160 Form Length 176 Material Width 10 Zamac Height 38 Finish Diameter -08 - Bright

Finish 66 - Inox look

Centre Width 10

VISTA

Design

Kamper

Material

Zamac

Form

538560096

distance 96 Length 112 Height 38 Diameter -

HANS SANDGREN JAKOBSEN

"When I am working with designs, I find innovation, aesthetics and functionality very important. It is important to innovate and to bring new thinking into existing designs. Innovation is for instance to use known materials for something new. I believe in "less is more" - I believe that a piece of furniture should only consist of the essentials because then it will appear clean and simple with international appeal".

Creating a kitchen really comes down to choosing

the handle, that makes the kitchen more personal and less sterile

Hans Sandgren Jakobsen Jakobsen's design studio is on the waterfront or rather on the edge of the guay of Grenaa Harbour with a 360-degree view of the harbour's many activities. A different location, and an eternal source of inspiration to the design studio, from where you can follow the arrival and departure of the many ships directly to the Kattegat. The two ferries Stena Line and the Anholt Ferry moor almost daily at each their side of the studio, which most of all resembles a bridge on a large coaster with its bluish metal front and big window section. Maybe not a complete coincidence, as the design studio has functioned as a domicile and office building for the administrative staff of the shipping company Stena Line in relation to the service of customers going to Varberg in Sweden. This until 1999 when Sandgren Jakobsen acquired the building.



Creating a kitchen really comes down to choosing

the handle, that makes the kitchen more personal and less sterile

See the video-interview with Hans Sandgren Jakobsen at www.furnipart.com

Besides designing handles for furnipart, the design studio also designs furniture among other things. Most of these are on display in small miniature editions on the shelves in the studio. Some 1:1 sized chairs have been fixed to the ceiling, as if the room had been turned upside down. A different and skewed setting of own designs that catches the eye when you enter the studio. On account of furnipart's 40th anniversary year, we have met Hans Sandgren Jakobsen for a talk, as he was with us from the beginning, when furnipart started working with design handles in metals, and is still with us today with the handle news BELL, SQUEEZE and U-TURN.

Can you describe your work process from you get a task/inspiration, until you have a finished

product? I am a furniture designer; I am also a trained cabinetmaker. Sketching on paper can be very nice because everything is possible. But if you get stuck, it can be really great to go out to the workshop and begin working with wood if you have a vague idea of where you want to go. You can then make a new handle out of a piece of wood by working with it and following your intuition. In that way you can go both back and forth by using paper as well as wood in the creation of new handles.

How do you think handle design has developed during the last 40 years? When we started cooperating with furnipart 17-18 years ago, the first two handles were ARCH and EPOCH. They were rather bigger and more angular. The development that has taken place since then is that you have to make more organic, slightly thinner, and slightly lighter handles.

Which atmosphere can a handle add to a kitchen

or bath? The atmosphere I want to help the consumers create in their kitchen really comes down to choosing the handle that makes the kitchen more personal and less sterile.



Hans Sandgren Jakobsen's design studio is on the waterfront or rather on the edge of the quay of Grenaa Harbour with a 360 degree view of the harbour's many activities - right now for example, one of the world's biggest drilling rigs, the giant Maersk Inspirer from Maersk Drilling, lies at the entrance to the harbour for maintenance during the coming months.





Design Meneghello Paolelli Material Zamac Finish 08 - Bright chrome / 66 - Inox look

Centre distance 160 - 320 **Length** 171 - 332 **Width** 8 **Height** 33

UNITE

539760160

Design Meneghello Paolelli **Material** Zamac **Finish** 08 - Bright chrome / 66 - Inox look

Centre distance 160 Length 171 Width 12 Height 36





	/		\sum		7		
CREEK 541160160 Design VE2 Material Zamac Finish 66 - Inox look	Centre distance 160 Length 169 Width 9 Height 32	UNITE 539760160 Design Meneghello Paolelli Material Zamac Finish 08 - Bright chrome / 66 - Inox look	Centre distance 160 Length 171 Width 12 Height 36	AURELIA 539660160 Design Meneghello Paolelli Material Zamac Finish 08 - Bright chrome / 66 - Inox look	Centre distance 160 Length 170 Width 11 Height 36	FOLD 537960160 Design Kamper Form Material Zamac Finish 22 - Antique grey / 23 - Antique brown / 66 - Inox look / 70 - Black nickel / 98 - Antique copper	Centre distance 160 Length 170 Width 18 Height 32



BLAZE 433520xxx

Design Meneghello Paolelli Material Aluminium Finish 66 - Inox look

Centre distance -**Length** 296, 396, 446, 496, 596, 796, 896, 996, 1196 **Width** 35 **Height** 12

ALMOND

539460xxx

Design Meneghello Paolelli Material Zamac Finish 08 - Bright chrome / 66 - Inox look

Centre distance 160 - 320 **Length** 173 - 333 **Width** 9/14 **Height** 37





REGULAR 2

240530xxx

Design Jakob Kamper Material Stainless steel Finish 25 - Silk polished

Centre distance 192 - 320 Length 206 - 334 Width -Height 40 Diameter 13

FALL

434320xxx

Design VE2 Material Aluminium Finish 66 - Inox look / 94 - Antique bronze

Centre distance 16 - 128 - 224 **Length** 28 - 140 - 236 **Width** 20 **Height** 30





Design Kamper Form Material Zamac Finish 66 - Inox look Centre distance -Length -Width -Height 25 Diameter 12

RIO

530660xxx

Design Kamper Form Material Zamac Finish 22 - Antique grey / 23 - Antique brown / 66 - Inox look / 99 - Mat black

Centre distance 128 - 256 **Length** 164 - 296 **Width** 16 **Height** 30





UNITE | AURELIA 539760160 539660160

> **STICK** 539560xxx




by Meneghello Paolelli

Can you give us three facts about your

designs in our collection? The most incisive way to answer is to mention our Mission: "We create added value applying our lateral thinking to industrial design and product strategies in connection with clients". Every company has its heart, its body, and its brain, but at the base of every relationship you'll find the three key concepts mentioned in our mission: "Adding value", "lateral thinking", and "connection with clients". You can easily find all those three key concepts at the base of our handles designed for furnipart.

What do you hope the end users will notice/ experience when using your designs? Desig-

ning for furnipart first means developing an everyday handle, and second it means combining our "Made in Italy" designing experience with a Scandinavian knowledge and rigor. Our handles have to be quiet and sometimes hidden handles and they should be usable in different everyday contexts, such as for cabinets, kitchens or bathrooms vanities, but at the same time they are full of details.








Pure wilderness as far as the eye can see

Neighbouring the back garden of the house is a piece of forest reserve, extending as far as the eye can see. An untouched piece of wilderness that e.g. houses an old and decayed studio, and red deer and other animals that from time to time move safely into the family's garden to eat from trees and bushes - and maybe to cast a glance through the big window section of the house to catch a fleeting glimpse of the family life lived on the other side. The house lies far above the street's other residences with a complete panorama view, especially from the 1st floor, of Ebeltoft Cove and Mols Bjerge National Park.



The family has had the house built with good architectural guidance from a close family member who has drawn the interior of the house and built an almost similar one right next door. The setting for today's photo shoot could not be more inspiring and inviting for being creative with the news017 handle collection. See more here in this catalogue and at furnipart.com





	Design	Art.no	Page		Design	Art.no	Page
]]	LOUNGE	240330160	14 15 18 19]	VISTA	538560xxx	30 31
7	REGULAR 2	240530xxx	42				
Ĵ	RIO	530660xxx	45				
2	SQUEEZE	541260xxx	8 9 10				
]	STICK	539560xxx	36 38 46				
]	STUDIO	541460xxx	11 13 22				
	THOR	541560xxx	16 17 22 44				
-	THOR T	541560044	17 22 23				
2	UNITE	539760160	37 39 46				
7	U-TURN	540760160	8 26 27				

